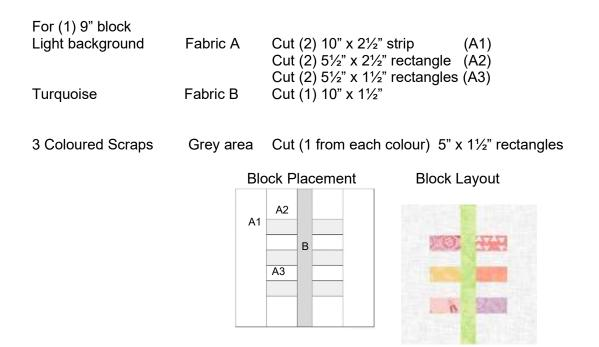
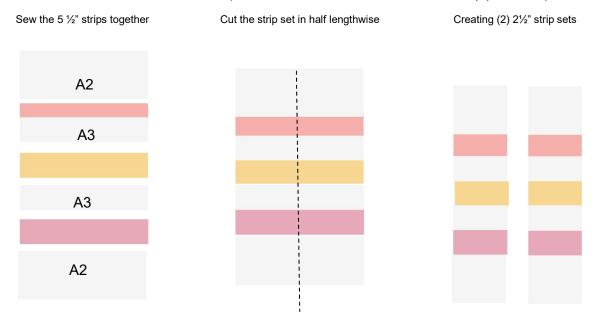


Scrappy Block



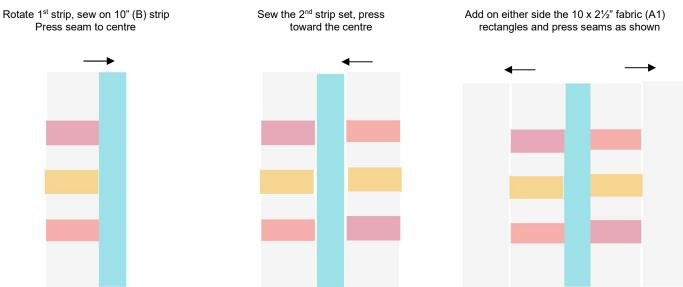
<u>Step 1</u>

Lay out fabric strips as shown and sew them together, set seams and press seams in one direction. The strip should measure $5\frac{1}{2}$ wide. Trim up to 5" wide, then cut in half, to make (2) $2\frac{1}{2}$ " strips



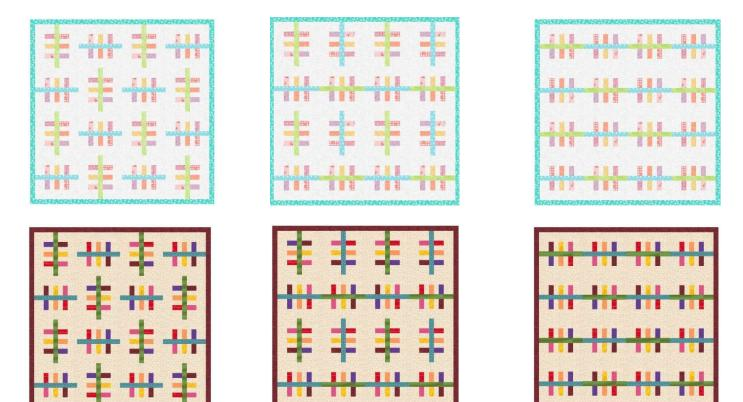
<u>Step 2</u>

Rotate 1st strip, and layout the strip set as shown and sew together, set seams and press as shown.



Square up your block to measure 91/2" square.

16 blocks will make a 38" x 38" square table topper.



Suggested block colourway and layouts

Share your blocks with us on Instagram #fabricforeverystory